

Daily Derivatives & Market Report

CONTENTS

Page No.	Particulars
2	Market Summary
3	Nifty Futures – Derivatives Snap
4	Bank Nifty Futures – Derivatives Snap
5	Activity in Nifty Options
6	What do Nifty Technical suggest
7	Derivative Analysis
8	Disclaimer

Index Trend Analysis

Pivot(Daily)	Close	S2	S 1	Pivot	R1	R2	Daily	Weekly	Monthly
Nifty	10880	10753	10816	10852	10915	10951	Neutral	Neutral	Neutral
Sensex	36213	35778	35996	36119	36337	36460	Neutral	Neutral	Buy
Nifty Futures	10887	10768	10827	10862	10922	10957	Neutral	Neutral	Neutral
Bank Nifty	27159	26832	26996	27096	27260	27361	Neutral	Neutral	Buy
CNX IT	16004	15620	15812	15921	16113	16222	Buy	Buy	Buy
CNX Midcap	16602	16516	16559	16596	16639	16676	Neutral	Sell	Neutral
CNX Small Cap	5923	5889	5906	5918	5935	5946	Neutral	Sell	Sell

Monday, February 25, 2019



Market Summary

Domestic Indices	Close	Points	% Chg
SENSEX	36213.4	341.9	1.0
NIFTY	10880.1	88.5	0.8
MIDCAP	14230.0	60.2	0.4
SMLCAP	13618.0	100.3	0.7
BSEFMC	11408.0	63.8	0.6
AUTO	18814.3	206.1	1.1
POWER	1819.7	5.7	0.3
REALTY	1802.1	-15.7	-0.9
BSE IT	15482.5	371.8	2.5
BANKEX	30351.3	259.3	0.9
OILGAS	13624.6	-9.9	-0.1
METAL	10710.0	40.0	0.4

Currency Futures	Close	Pre. Pts	% Chg
26-Feb-19 EUR-INR	80.72	80.74	-0.02
26-Feb-19 USD-INR	71.00	71.14	-0.19
26-Feb-19 GBP-INR	92.88	92.66	0.24
26-Feb-19 JPY-INR	64.14	64.20	-0.10

Advance/ Decline	Adv	Dec	Un Ch.
NSE	1108	689	107
BSE	1523	1066	178

FII/DII Capital Mkt*	Buy	Sell	Net
FII	7076	4941	2134
DII	3363	5109	(1746)

^{*}NOTE: - FII AND DII data figure is provisional

Market Commentary

Indian equity benchmarks were on the mend on the first day of the trading week, with both the larger peers closing higher by over 340 and 80 points, respectively. The market made a firm start, amid reports that the Goods and Services Tax (GST) Council, headed by Union Finance Minister Arun Jaitely, cut tax rate on under-construction housing properties to 5 per cent without input tax credit (ITC), from the existing 12 per cent. This step has been came a big relief to home buyers. Adding optimism among the market participants, Commerce and industry minister Suresh Prabhu said that the government is making a strategy to make India a \$5 trillion economy and simultaneously fine tuning the plan to take it to \$10 trillion. Traders overlooked Financial Secretary Rajiv Kumar's statement that ensuring intermediation by financial institutions like banks and NBFCs in a clean manner is one of the major challenges faced by the Indian banking sector. He added that making credit rating agencies more accountable is also another challenge.

On the global front, European markets were trading in green, even though Germany's business confidence fell for a sixth straight month in February to its lowest level in over four years, as firms continue to worry that the economic outlook is set to turn bleak due to worsening global trade tensions and political crises such as Brexit. The results of a survey by the Munich-based Ifo Institute showed that the business confidence index dropped to 98.5 from an upwardly revised 99.3 in January. Asian markets ended in green.

Market Turnover & FII Derivative Data

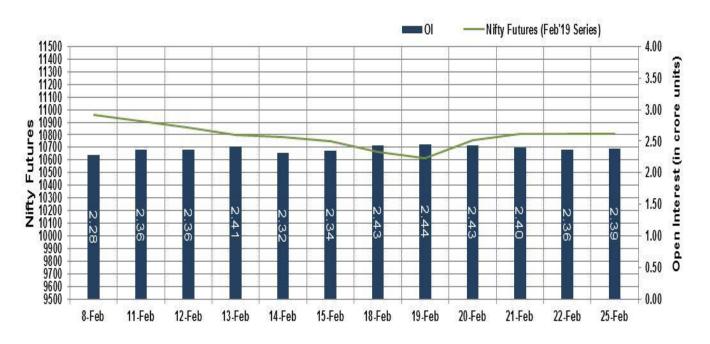
Market TO	Current	Previous	Net%
BSE CASH	2135	2900	(26)
NSE CASH	33084	38919	(15)
NSE FO	624374	464334	34

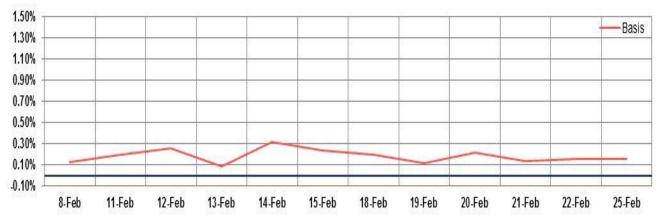
FII Derivatives	Buy	Sell	Net
Ind. Futures	5244	4947	297
Ind. Options	84016	84221	(205)
Stk. Futures	24093	24996	(902)
Stk. Options	7051	6908	143

Monday, February 25, 2019



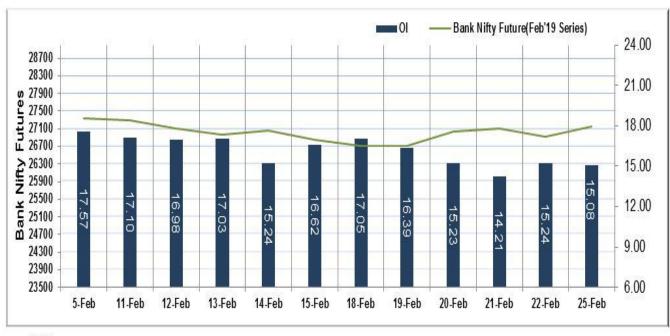
Nifty Futures







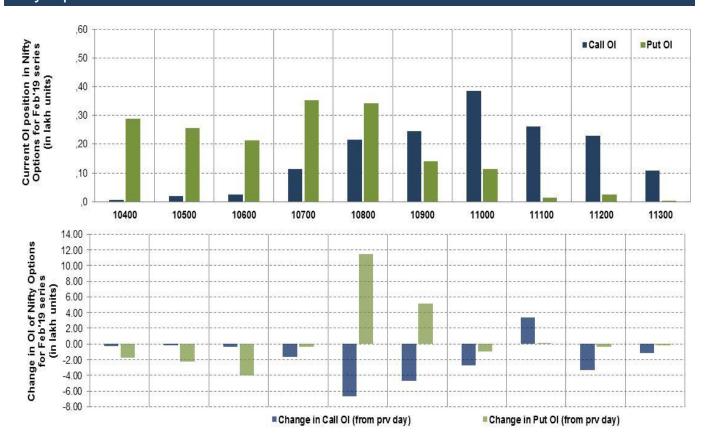
Bank Nifty Futures







Nifty Options



Note – Change in OI of Nifty Options refers to change from previous trading day Source-NSE, SIHL Derivatives Research (Institutional Equities)

- → Among Nifty calls 11,000 SP from the Feb month expiry was the most active call with a reduction of 0.27 million in open interest.
- → Among Nifty puts, 10,700 SP from the Feb month expiry was the most active put with a reduction of 0.04 million open interests.
- → The maximum OI outstanding for Calls was at 11,000 SP (3.84mn) and that for Puts was at 10,700 SP (3.54mn)



Nifty Technical & Indices Levels



Nifty Cash prices have settled at 10880.1 up by 0.82 percent from the previous close. On the upper side it has resistance of 10950 and 11000 levels, while lower side it has support of 10800 and 10750 levels. Intraday traders should be cautious and take position accordingly.



Fresh Longs + Open Interest + Pr							
Script	Prev. OI	Cur. OI	% Chg. OI	LTP	Price % Chg		
APOLLOHOSP	1,228,000	1,239,000	0.90	1191.15	3.71		
MINDTREE	2,665,800	2,676,600	0.41	910.70	0.45		
-	-	-	-	-	-		
-	-	-	-	-	-		
Short-Covering ↓ Open Interest	Price						
Script	Prev. OI	Cur. OI	% Chg. OI	LTP	Price % Chg		
TATASTEEL	31,074,570	21,802,490	-29.84	505.60	0.57		
GLENMARK	3964000	2634000	-33.55	593.25	0.08		
UPL	14233200	9394800	-33.99	847.50	2.19		
ICICIPRULI	5,551,500	3,459,000	-37.69	317.30	0.78		
Fresh Shorts ↑ Open Interest ↓ P	Fresh Shorts ↑Open Interest Price						
Script	Prev. OI	Cur. OI	% Chg. OI	LTP	Price % Chg		
ADANIPORTS	17,472,500	21,527,500	23.21	325.85	-8.07		
-	-	-	-	-	-		
-	-	-	-	-	-		
-	-	-	-	-	-		
Long Unwinding ◆ Open Interest	→ Price						
Script	Prev. OI	Cur. OI	% Chg. OI	LTP	Price % Chg		
AJANTPHARM	1,012,000	749,000	-25.99	973.85	-0.73		
DHFL	17,598,000	12,745,500	-27.57	137.05	-1.93		
IDBI	22,860,000	16,350,000	-28.48	43.10	-0.69		
GODFRYPHLP	420,000	294,000	-30.00	914.75	-1.71		



Disclaimer:

The Information provided by SMS or in newsletter or in any document has been prepared by Shah Investor's Home Ltd (SIHL). The Information provided by SMS or in newsletter does not constitute an offer or solicitation for the purchase or sale of any financial instrument or as an official confirmation of any transaction. The information contained herein is from publicly available data or other sources believed to be reliable, but we do not represent that it is accurate or complete and it should not be relied on as such. SIHL or any of its affiliates/ group companies shall not be in any way responsible for any loss or damage that may arise to any person from any inadvertent error in the information contained in this report or SMS. This Information provided by SMS, reports or in newsletter is provided for assistance only and is not intended to be and must not alone be taken as the basis for an investment decision. The user assumes the entire risk of any use made of this information. Each recipient of this Information provided by SMS, report or in newsletter should make such investigation as it deems necessary to arrive at an independent evaluation of an investment in the securities of companies referred to in this information provided by SMS, report or in newsletter (including the merits and risks involved), and should consult his own advisors to determine the merits and risks of such investment. The investment discussed or views expressed may not be suitable for all investors. This information is strictly confidential and is being furnished to you solely for your information.

The information should not be reproduced or redistributed or passed on directly or indirectly in any form to any other person or published, copied, in whole or in part, for any purpose. The information provided by report or SMS is not directed or intended for distribution to, or use by, any person or entity who is a citizen or resident of or located in any locality, state, country or other jurisdiction, where such distribution, publication, availability or use would be contrary to law, regulation or which would subject SIHL and affiliates/ group companies to any registration or licensing requirements within such jurisdiction. The distribution of this Information provided by SMS or in newsletter in certain jurisdictions may be restricted by law, and persons in whose possession this Information provided by SMS or in newsletter comes, should inform themselves about and observe, any such restrictions. The information given or Information provided by SMS, report or in newsletter is as of the date of the issue date of report or the date on which SMS provided and there can be no assurance that future results or events will be consistent with this information. This information is subject to change without any prior notice. SIHL reserves the right to make modifications and alterations to this statement as may be required from time to time. However, SIHL is under no obligation to update or keep the information current.

Nevertheless, SIHL is committed to providing independent and transparent recommendation to its client and would be happy to provide any information in response to specific client queries. Neither SIHL nor any of its affiliates, group companies, directors, employees, agents or representatives shall be liable for any damages whether direct, indirect, special or consequential including lost revenue or lost profits that may arise from or in connection with the use of the information. Past performance is not necessarily a guide to future performance. The disclosures of interest statements incorporated in the Information provided by SMS, report or in newsletter are provided solely to enhance the transparency and should not be treated as endorsement of the views expressed in the report. The analyst for this report certifies that all of the views expressed in this report accurately reflect his or her personal views about the subject company or companies and its or their securities, and no part of his or her compensation was, is or will be, directly or indirectly related to specific recommendations or views expressed in this report.

About Us:

Shah Investor's Home Ltd (SIHL) is an ISO 9001:2008 Certified financial Services Company established in 1994 at Ahmadabad, Gujarat. Customer satisfaction is guaranteed through our diversified product portfolio, professional management and customer first attitude. SIHL was the first broking house in Gujarat with membership in National Securities Depository Ltd (NSDL) and was the first broking name providing services in NSE F&O in Ahmedabad. Today, SIHL ranks among the top most players in Gujarat in retail stock broking area with 45 branches, 350 franchisee across India and providing service to more than 1.25.000 clients.